

Helsinki University of Technology

S-72.333 Postgraduate Course in Radio Communications (2004/2005)

## Overview of Diversity Techniques in Wireless Communication Systems

Hafeth Hourani hafeth.hourani@nokia.com



#### Presentation Outline

- Overview
- Motivation
- Diversity Techniques
- Diversity Combining Techniques
- Conclusions



Next...

#### Overview

- Motivation
- Diversity Techniques
- Diversity Combining Techniques
- Conclusions



## Wireless Channel Impairments

#### Noise

- > Thermal noise (modeled as AWGN)
- Path Loss
  - > The loss in power as the radio signal propagates
- Shadowing
  - > Due to the presence of fixed obstacles in the radio path

#### Fading

Combines the effect of multiple propagation paths, rapid movement of mobile units and reflectors

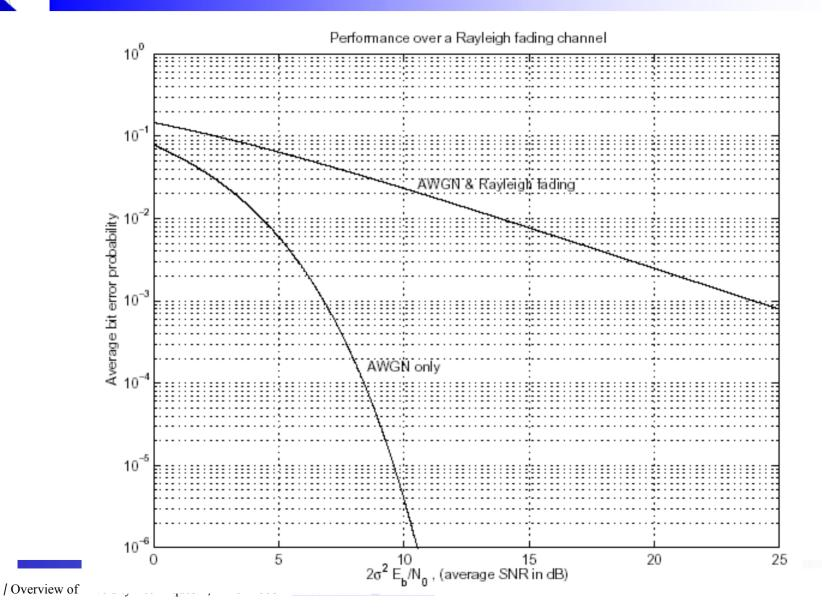


# Fading

- Signal copies following different paths undergoes different
  - > Attenuation
  - Distortion
  - > Delays
  - > Phase shifts
- System performance can be severely degraded by fading



## The Effect of Flat Fading Channels





## Parameters of Fading Channels

- Multipath Spread  $T_m$ 
  - It tells us the maximum delay between paths of significant power in the channel
- Coherence Bandwidth  $(\Delta f)_c$ 
  - > Gives an idea of how far apart –in frequency- for signals to undergo different degrees of fading
- Coherence Time  $(\Delta t)_c$ 
  - > Gives a measure of the time duration over which the channel impulse response is essentially invariant (highly correlated)
- Doppler Spread  $B_d$ 
  - > It gives the maximum range of Doppler shift

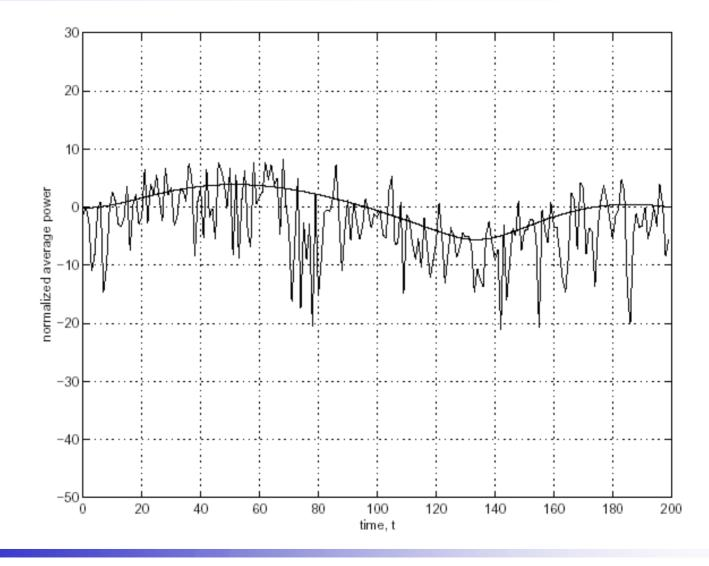


## Classification of Fading Channels

- Frequency non-selective
   > If the signal BW < (Δf)<sub>c</sub>
- Frequency Selective
  - > If the signal BW >  $(\Delta f)_c$
- Fast Fading
  - > Symbol duration  $< (\Delta t)_c$
- Slow Fading
  - > Symbol duration >  $(\Delta t)_c$



#### Fast Fading vs. Slow Fading





- The fading problem can be solved by adding a fade margin at the transmitter
  - > Not a power efficient technique
- Another solution . . .
- Take the advantage of the statistical behavior of the fading channel:
  - > Time correlation of the channel
  - > Frequency correlation of the channel
  - > Space correlation of the channel



Next...

#### Overview

### Motivation

- Diversity Techniques
- Diversity Combining Techniques
- Conclusions



### **Basic Concept**

- The basic concept: Transmit the signal via several independent diversity branches to get independent signal replicas
- In other words, to have diversity, we need
  - > Multiple branches
  - Independent fading
  - > Process branches to reduce fading probability

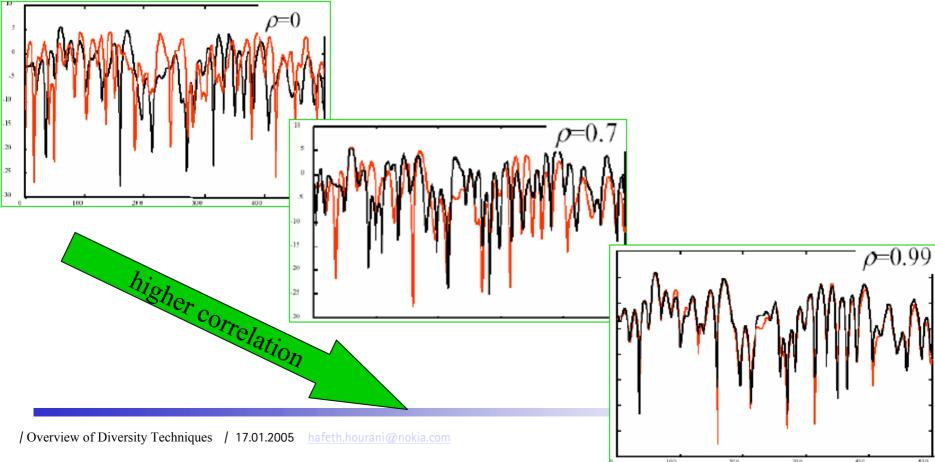


- Diversity schemes provides two or more inputs at the receiver such that the fading phenomena among these inputs are *uncorrelated*
- If one radio path undergoes deep fade at a particular point in time, another independent (or at least highly uncorrelated) path may have a strong signal at that input
- If probability of a deep fade in one channel is p, then the probability for N channels is p<sup>N</sup>



## Requirements for Diversity

- 1. Multiple branches
- 2. Low correlation between branches





## Diversity Techniques (1/2)

#### Antenna Diversity

- > Space Diversity
  - Horizontal Space Diversity
  - Vertical Space Diversity
- > Field Component Diversity (Antenna Pattern Diversity)
- > Polarization Diversity
- > Angle Diversity (Direction Diversity)
- Frequency Diversity
- Time Diversity
- Multipath Diversity



## Diversity Techniques (2/2)

- Orthogonal Transmit Diversity (OTD)
- Space-Time (S-T) Diversity
- Space-Frequency (S-F) Diversity
- Space-Time-Frequency (S-T-F) Diversity
- Open Loop Transmit Diversity (for 3G)
- Closed Loop Transmit Diversity (for 3G)



## Diversity Combining Techniques

- Switching Combining
- Selection Combining
- Equal Gain Combining
- Maximal Ratio Combining



Next...

- Overview
- Motivation
- Diversity Techniques
- Diversity Combining Techniques
- Conclusions



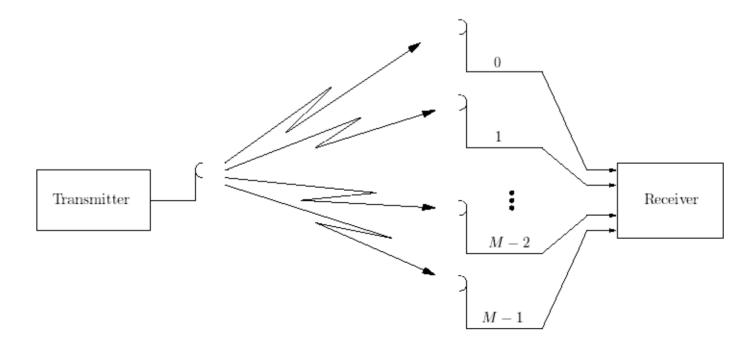
- The space correlation properties of the radio channel are used as mean of providing multiple uncorrelated copies of the same signal
- More hardware (antennas)



### Space Diversity (2/3)

#### Receiver Space Diversity

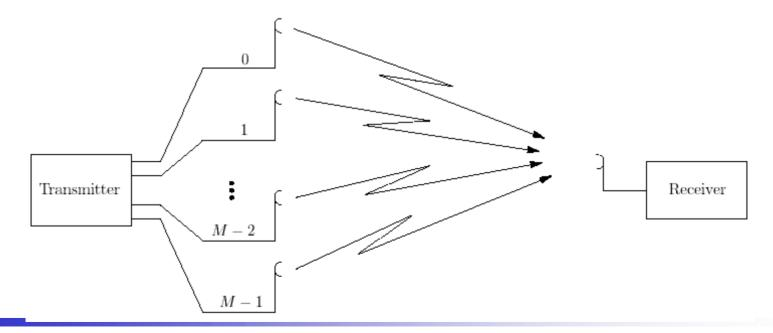
> *M* different antennas are used at the receiver to obtain independent fading signals





### Space Diversity (3/3)


- Transmitter Space Diversity
  - > *M* different antennas are used at the transmitter to obtain uncorrelated fading signals at the receiver
  - > The total transmitted power is split among the antennas





## Frequency Diversity

- Modulate the signal through M different carriers
  - > The separation between the carriers should be at least the coherent bandwidth  $(\Delta f)_c$
  - > Different copies undergo independent fading
- Only one antenna is needed
- The total transmitted power is split among the carriers



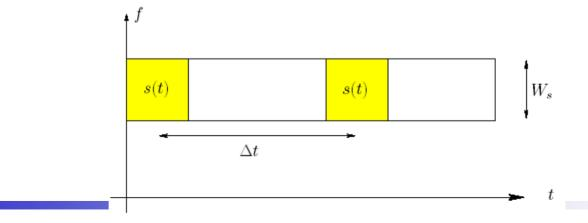


## Time Diversity

- Transmit the desired signal in M different periods of time i.e., each symbol is transmitted M times
- The interval between transmission of same symbol should be at least the coherence time  $(\Delta t)_c$

> Different copies undergo independent fading

Reduction in efficiency (effective data rate < real data rate)</p>





## **Polarization Diversity**

- Scattering shifts and decorrelates polarization
- Advantage
  - > Very compact
- Disadvantage
  - > Unequal branch powers
  - Less diversity gain



Next...

- Overview
- Motivation
- Diversity Techniques
- Diversity Combining Techniques
- Conclusions



### Introduction

For a slowly flat fading channel, the equivalent lowpass of the received signal of branch *i* can be written as

$$r_i(t) = A_i e^{j\theta_i} s(t) + z_i(t), \quad i = 0, 2, ..., M-1$$

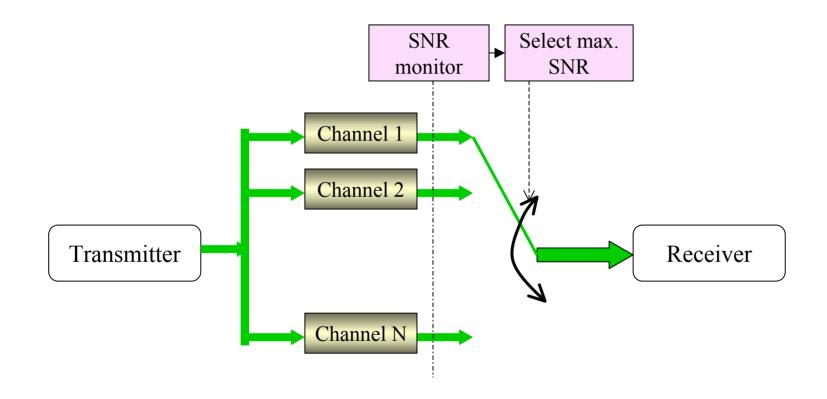
- > Where s(t) is the equivalent lowpass of the transmitted signal  $A_i e^{j\theta_i}$  is the fading attenuation of branch i $z_i(t)$  is the AWGN
- Out of *M* branches, *M* replicas of the transmitted signal are obtained

$$\mathbf{r} = \begin{bmatrix} r_1(t) & r_2(t) & \dots & r_{M-1}(t) \end{bmatrix}$$

• *M* is the *diversity order* 



#### Select the strongest signal





The combiner output is given by

$$y(t) = Ae^{j\theta_i}s(t) + z(t), \text{ with } A = \max\{A_0, A_1, \dots, A_{M-1}\}$$

The received SNR can be written as follows:  $\Gamma = \frac{A^2 E_b}{N_0} = \max \left\{ \Gamma_0, \Gamma_1, \dots, \Gamma_{M-1} \right\}$ 

• With uncorrelated branches, the CDF of  $\Gamma$  is

$$P_{\Gamma}(\gamma) = \Pr\left\{\Gamma < \gamma\right\} = \prod_{i=0}^{M-1} P_{\Gamma i}(\gamma)$$

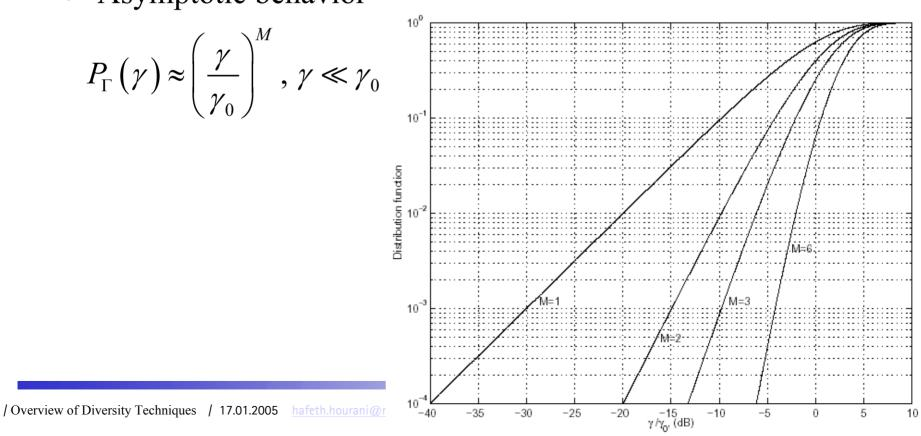
For i.i.d branches, we have

$$P_{\Gamma}(\gamma) = \left[P_{\Gamma_0}(\gamma)\right]^M, \quad \text{and} \quad p_{\Gamma}(\gamma) = Mp_{\Gamma_0}(\gamma) \left[P_{\Gamma_0}(\gamma)\right]^{M-1}$$

/ Overview of Diversity Techniques / 17.01.2005 <u>hafeth.hourani@nokia.com</u>



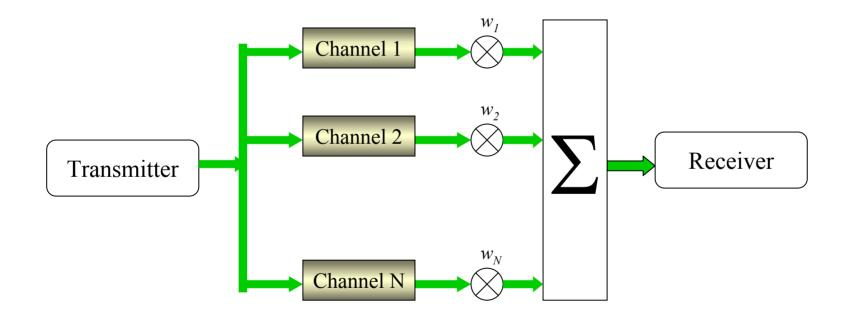
- For Rayleigh Fading channel
  - > The outage probability  $P_{\Gamma}(\gamma) = (1 e^{-\gamma/\gamma_0})^M$ ,  $\gamma_0 = 2\sigma^2 E_b/N_0$ > Asymptotic behavior





## Maximal Ratio Combining (MRC) (1/3)

#### Weight branches for maximum SNR



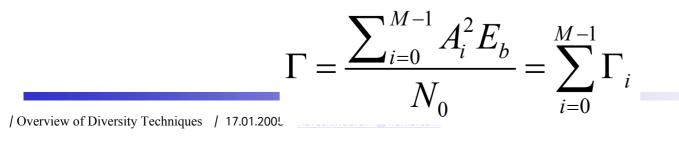


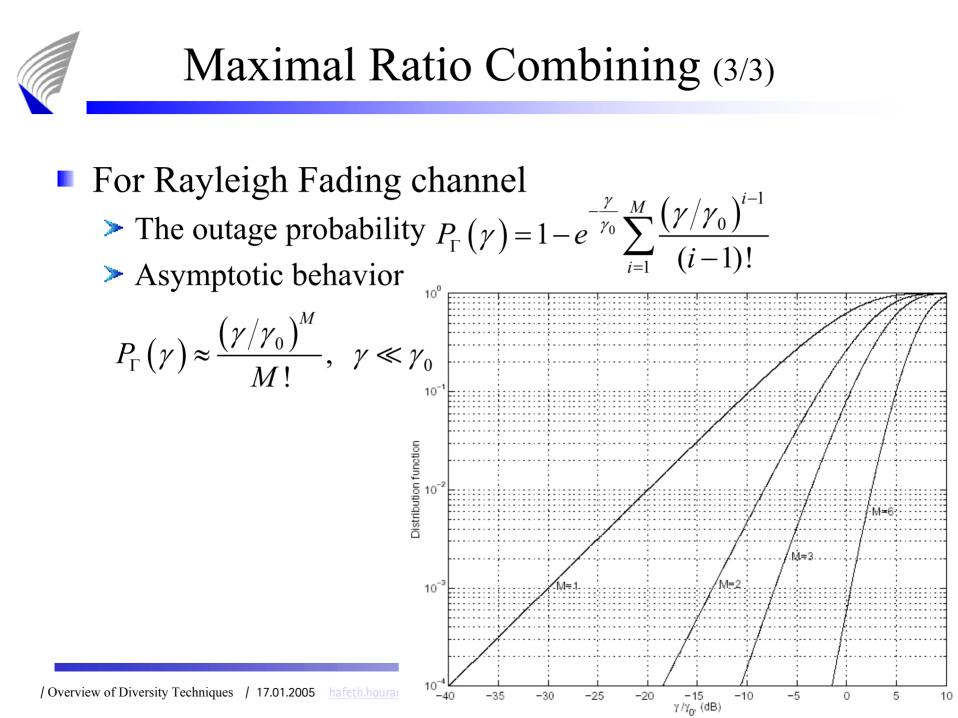
### Maximal Ratio Combining (2/3)

- The combiner output is given by  $y(t) = \sum_{i=0}^{M-1} w_i r_i(t)$
- Choose the weights to be the channel gain conjugate [must be estimated]

$$y(t) = \sum_{i=0}^{M-1} A_i e^{-j\theta_i} r_i(t) = \sum_{i=0}^{M-1} A_i e^{-j\theta_i} \left[ A_i e^{j\theta_i} s(t) + z_i(t) \right]$$
$$= \left( \sum_{i=0}^{M-1} A_i^2 \right) s(t) + \sum_{i=0}^{M-1} A_i e^{-j\theta_i} z_i(t)$$

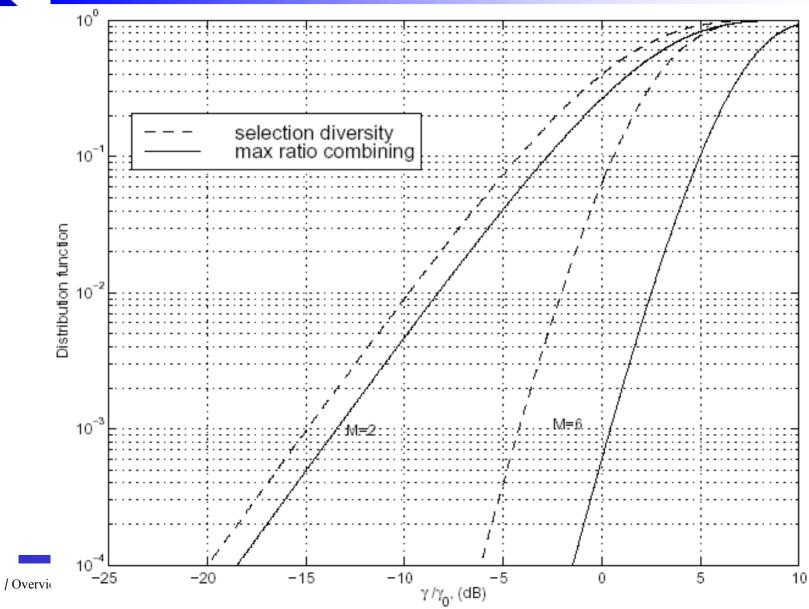
The SNR of the combined signal is







#### MRC vs. SC



33



# Equal Gain Combining (EGC) (1/2)

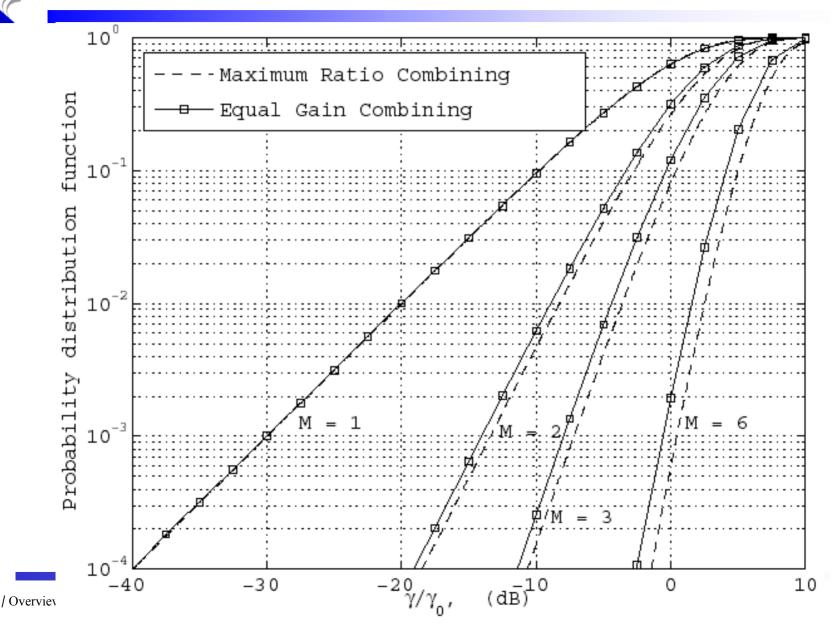
- Coherent combining of all branches with equal gain
  - > A simplified version of MRC
- Basic concept
  - > Each branch signal is rotated by  $e^{-j\theta_i}$
  - > All branch signals are then added
- The combiner output is given by

$$y(t) = \sum_{i=1}^{M} e^{-j\theta_i} r_i(t) = \left(\sum_{i=0}^{M} A_i\right) s(t) + \sum_{i=0}^{M} e^{-j\theta_i} z_i(t)$$

The SNR is given by  

$$\Gamma = \left(\sum_{i=0}^{M-1} A_i\right)^2 \frac{E_b}{MN_0}$$

#### Equal Gain Combining (2/2)



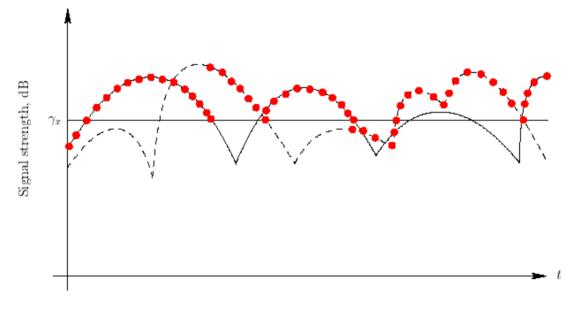


# Switched Diversity Combining (SDC)

- When the signal quality of the used branch is good, there is no need to look for (to use) other branches
- Other branches are needed only when the signal quality deteriorates
- Two strategies can be used
  - > Switch-and-examine strategy
  - > Switch-and-stay strategy
- Switching between branches will introduce discontinuities is the combined signal



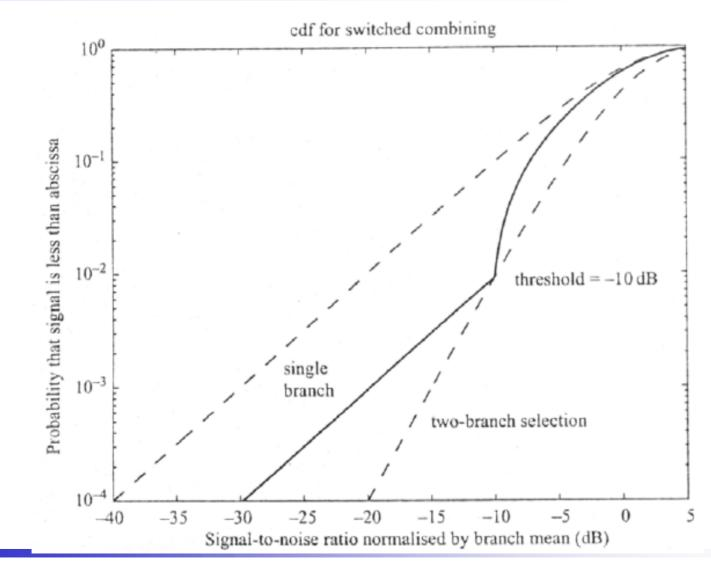
Stay with the signal branch until the envelop drops below a predefined threshold



Only one receiver is needed

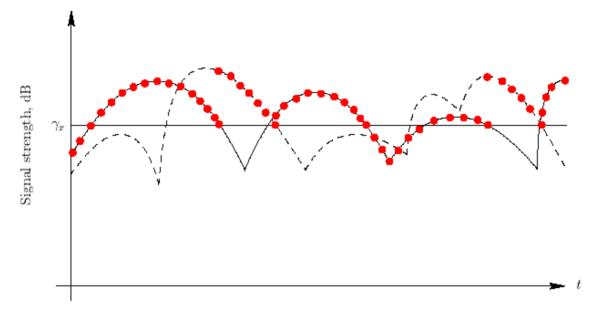


# SDC: Switch-and-Stay Strategy (2/2)





The receiver switches to the strongest of the M-1 other signals only if its level exceeds the threshold



#### Less signal discontinuities

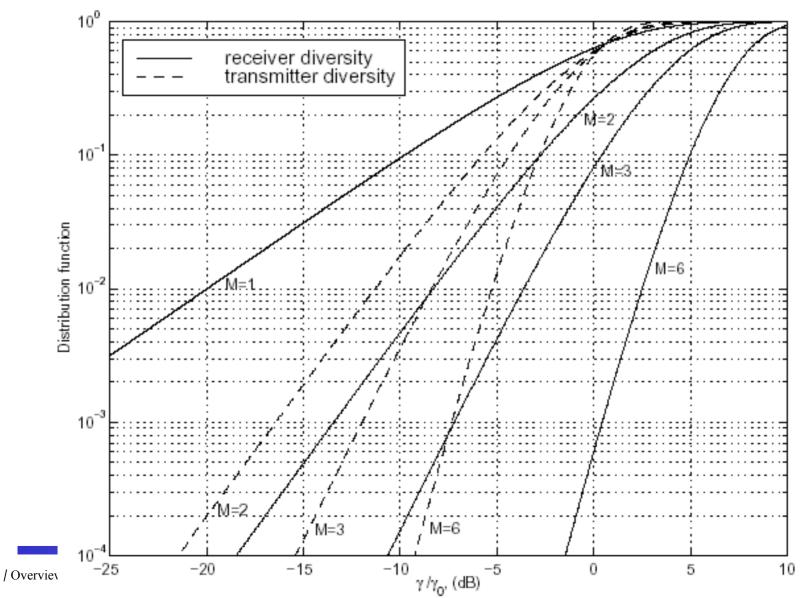


# **Optimum Combining**

#### Weight branches to get maximum SNIR



#### Transmitter Diversity vs. Receiver Diversity



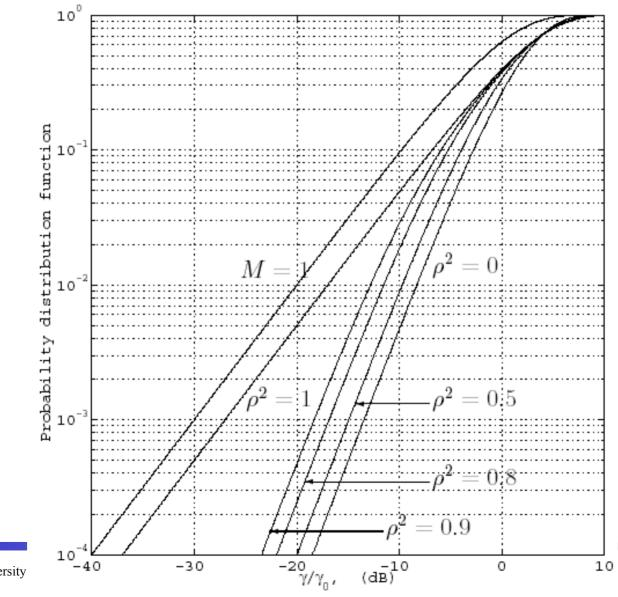
41

# The Effect of Correlation between Branches (1/2)

- The correlation between branches will always reduce the diversity gain
- The effect of correlation can be approximately modeled by introducing equivalent average SNR

$$\gamma_0' = \gamma_0 \left( 1 - \left| \rho \right|^2 \right)$$

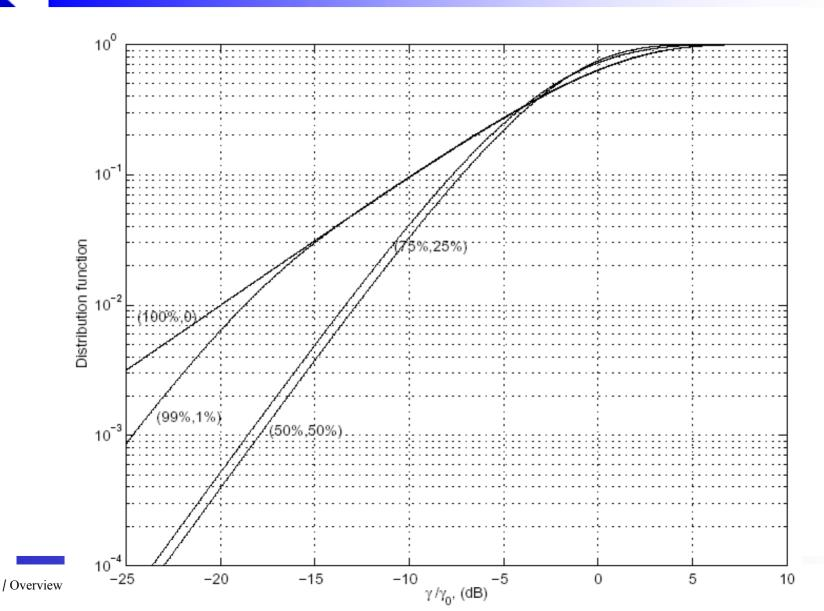
### The Effect of Correlation between Branches (2/2)



/ Overview of Diversity

# Ø

#### Effect of Power Unbalance between Branches





Next...

- Overview
- Motivation
- Diversity Techniques
- Diversity Combining Techniques

# Conclusions



# Conclusions (1/2)

- The diversity is used to provide the receiver with several replicas of the same signal
- Diversity techniques are used to improve the performance of the radio channel without any increase in the transmitted power
- As higher as the received signal replicas are decorrelated, as much as the diversity gain



# Conclusions (2/2)

- Diversity Combining
  - > MRC outperforms the Selection Combining
  - Equal gain combining (EGC) performs very close to the MRC. Unlike the MRC, the estimate of the channel gain is not required in EGC
- Among different combining techniques
  - > MRC has the best performance and the highest complexity
  - > SC has the lowest performance and the least complexity



# References

- Aalborg University, Lecture notes, URL: http://kom.aau.dk/~imr/RadioCommIII/
- Markku Juntti, et. al., "MIMO Communications with Applications to 3G and 4G", Oulu University,
- Royal Institute of Technology, Stockholm, Lecture notes, URL: <u>http://www.s3.kth.se/radio/COURSES/RKBASIC\_2E1511\_2004/Download</u> <u>s/LectureNotes/</u>



# Exercise

Q1. Derive an expression for average BER of DPSK in the rapidly fading Rayleigh channel when two fold diversity with *selection combining* is applied.

Hints: - The BER for DPSK is given by  $P_{b_{DPSK}}(\gamma) = \frac{1}{2}e^{-\gamma}$ 



# Thank You! Q&A